

Twitter Profiles Report for SeasideTC

Sep 01, 2016 - Sep 30, 2016

The Twitter Profiles Report gives you insight on all social activity across your Twitter accounts using a blend of Twitter's metrics and proprietary metrics of our own.





Twitter Activity Overview



1,029 ORGANIC IMPRESSIONS



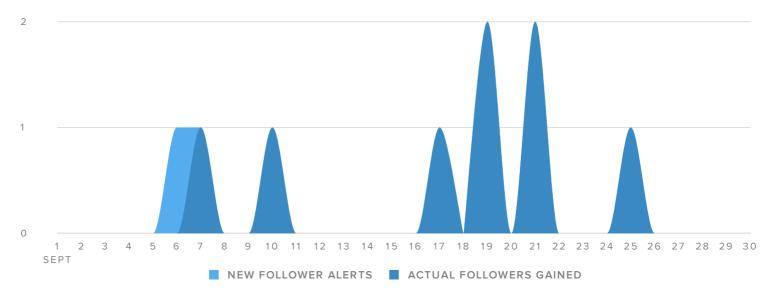
8
TOTAL ENGAGEMENTS



1 LINK CLICKS

Audience Growth

AUDIENCE GROWTH, BY DAY



FOLLOWER METRICS	TOTALS
Total Followers	52
New Follower alerts	8
Actual Followers gained	5
People that you followed	_

Total followers increased by

10.6%

since last month



Posts & Conversations

MESSAGES PER DAY



SENT/RECEIVED METRICS	TOTALS
Tweets sent	22
Direct Messages sent	-
Total Sent	22

The number of messages you sent increased by

10.0%

since last month

Direct Messages received	_
5	
Mentions received	2

The number of messages you received increased by

100.0%

since last month



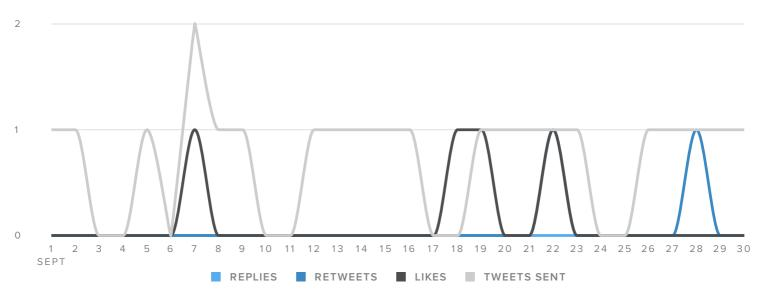
Your Content & Engagement Habits





Audience Engagement

ENGAGEMENT COUNT



ENGAGEMENT METRICS	TOTALS
Replies	-
Retweets	2
Retweets with Comments	_
Likes	4

The number of engagements decreased by

- 52.9%

since last month

Engagements per Follower	0.2
Impressions per Follower	19.8
Engagements per Tweet	0.4
Impressions per Tweet	46.8
Engagements per Impression	0.8%

The number of impressions per Tweet decreased by


- 6.1%

since last month

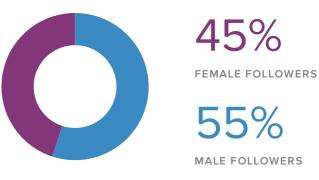


Audience Demographics





FOLLOWERS BY GENDER



Men between ages of 45-54 appear to be the leading force among your recent followers.



Twitter Stats by Profile

Twitter Profile	Total Followers	Follower Increase	Tweets Sent	Impressions	Impressions per Follower	Engagements	Engagements per Follower	Retweets	Clicks
©SeasideTC	52	10.6%	22	1,029	19.79	8	0.15	2	1