

# Facebook Pages Report for Seaside Treatment Center

Sep 01, 2016 - Sep 30, 2016

The Facebook Report gives you insight on all social activity across your Facebook accounts using a blend of Facebook Insights and proprietary metrics of our own.





## **Facebook Activity Overview**



IMPRESSIONS





## **Audience Growth**

#### LIKES BREAKDOWN, BY DAY



AUDIENCE GROWTH METRICS	TOTALS		
Total Fans	724		
Paid Likes	178		
Organic Likes	7		
Unlikes	8		
Net Likes	177		

Total fans increased by

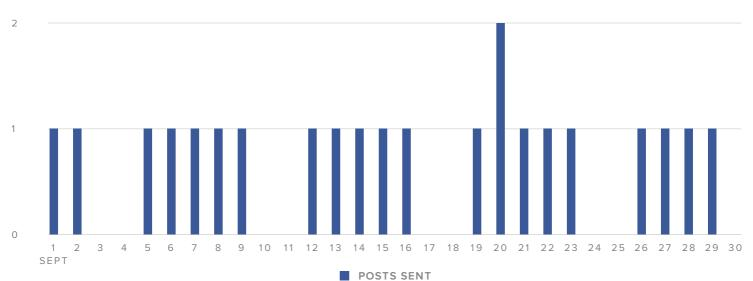
**34.8**%

since last month



## **Publishing Behavior**

#### POSTS, BY DAY



PUBLISHING METRICS

Photos

16

Videos

Posts

6

Total Posts

22

The number of posts you sent decreased by

**→** 8.3%

since last month

0.6%

161



## Top Posts, by Engagement

Post		Reactions	Comments	<u>Engagement</u> ▼	Reach
	Seaside Treatment Center	1	_	8.3%	12
SEASIDE	Find calm amid the chaos of daily life.				
	% Finding Calm in Chaos For Addicts   Seaside Treatment Center				
	(Post) September 07, 2016 11:44 am				
	Seaside Treatment Center	1	_	0.9%	116
SEASIDE	"I trust that everything happens for a reason, even if we are not wise enough to see it. When there is no struggle, there is no strength." Oprah Winfrey				
	everything happyons from				
	(Post) September 21, 2016 11:45 am				



#### Seaside Treatment Center

This is a modality that helps patients learn various techniques that are used to obtain consistent heart rate patterns. It can even help recovering addicts with positive thoughts, focus, and deep breathing. The main purpose of the therapy is to help individuals take back control of their emotional reactions and focus on quality of life, relationships, and health. It has been shown to be especially beneficial for individuals who suffer from trauma, stress, depression and anxiety.



(Post) September 02, 2016 11:38 am



## **Page Impressions**

#### PAGE IMPRESSIONS, BY DAY



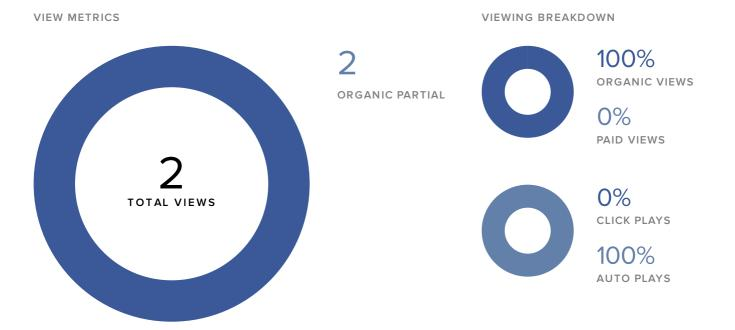
IMPRESSIONS METRICS	TOTALS
Organic Impressions	8,049
Viral Impressions	579
Paid Impressions	4,772
Total Impressions	13,400
Users Reached	8,848

Total Impressions increased by

**29.9%** 

since last month

## Video Performance





## **Audience Engagement**

#### AUDIENCE ENGAGEMENT, BY DAY



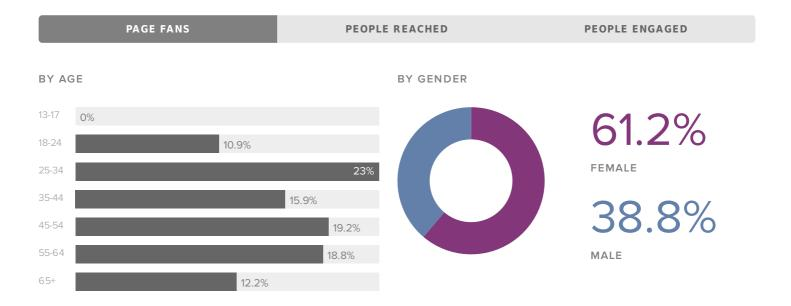
ACTION METRICS	TOTALS
Reactions	3
Comments	_
Shares	11

**Total Engagements** 14 Total Engagements decreased by

since last month



## **Demographics**



Women between the ages of 25-34 appear to be the leading force among your fans.

TOP COUNTRIES TOP CITIES **United States** 711 West Palm Beach, FL 116 Indonesia 3 Lake Worth, FL 59 Fort Lauderdale, FL Ghana 34 Miami, FL 33 Colombia 1 Delray Beach, FL 30 Brazil



# Facebook Stats by Page

Facebook Page	Total Fans	Fan Increase	Posts Sent	Impressions	Impressions per Post	Engagements	Engagements per Post	Link Clicks
Seaside Treatment Cen	724	34.82%	22	13,400	609	14	0.6	_