

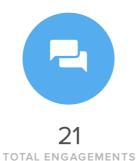
Twitter Profiles Report for @SeasideTC

Jul 01, 2016 - Jul 31, 2016

The Twitter Profiles Report gives you insight on all social activity across your Twitter accounts using a blend of Twitter's metrics and proprietary metrics of our own.

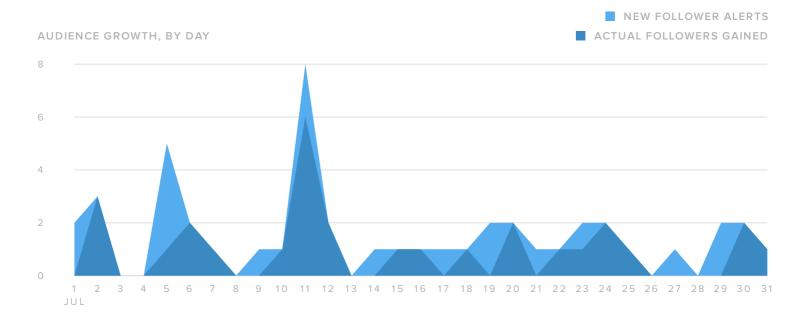
Twitter Activity Overview







Audience Growth



FOLLOWER METRICS	TOTALS	Your new followers increased by
Total Followers	38	
New Follower alerts	35	since previous month
Actual Followers gained	22	
People that you followed	25	



Posts & Conversations



SENT/RECEIVED METRICS	TOTALS
Tweets sent	21
Direct Messages sent	-
Total Sent	21
Mentions received	2
Direct Messages received	2
Total Received	4

The number of messages you sent increased by

10.5%

since previous month

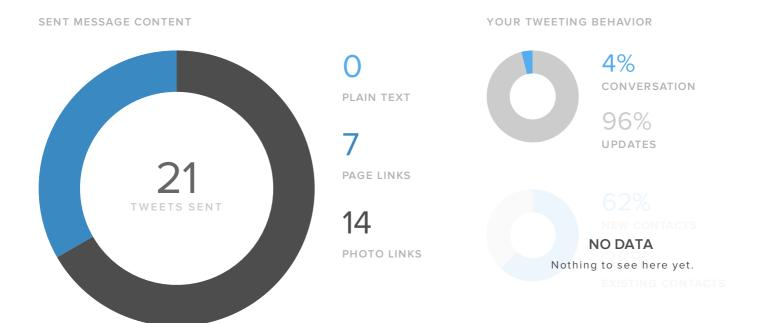
The number of messages you received increased by

300.0%

since previous month

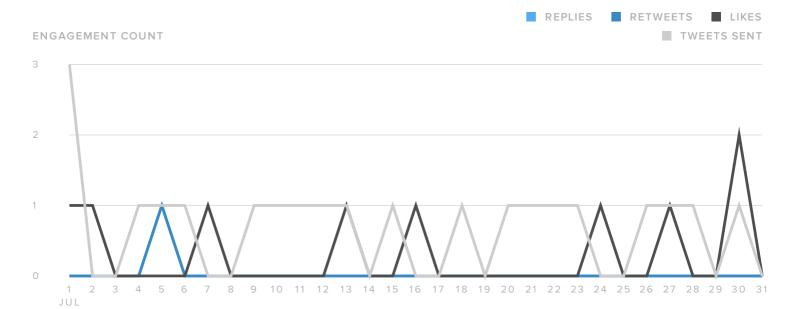


Your Content & Engagement Habits





Audience Engagement



ENGAGEMENT METRICS	TOTALS
Replies	1
Retweets	1
Retweets with Comments	_
Likes	9

The number of engagements increased by

▲ 75.0%

since previous month

Engagements per Follower	0.6
Impressions per Follower	44.2
Engagements per Tweet	1.0
Impressions per Tweet	80.0
Engagements per Impression	1.3%

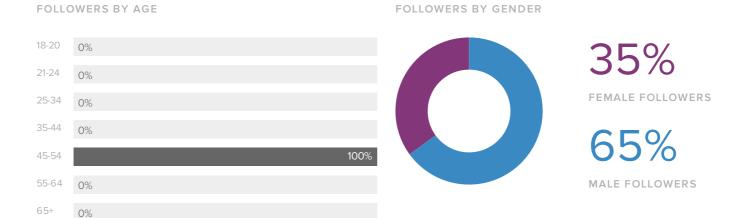
The number of impressions per Tweet increased by

▲99.5%

since previous month



Audience Demographics



Men between ages of 45-54 appear to be the leading force among your recent followers.



Twitter Stats by Profile

Twitter Profile	Total Followers	Follower Increase	Impressions	Impressions per Follower	Engagements	Engagements per Follower	Retweets	Clicks
©SeasideTC	38	137.5%	1,680	44.21	21	0.55	1	4

