

Facebook Pages Report for Seaside Treatment Center

Jul 01, 2016 - Jul 31, 2016

The Facebook Report gives you insight on all social activity across your Facebook accounts using a blend of Facebook Insights and proprietary metrics of our own.

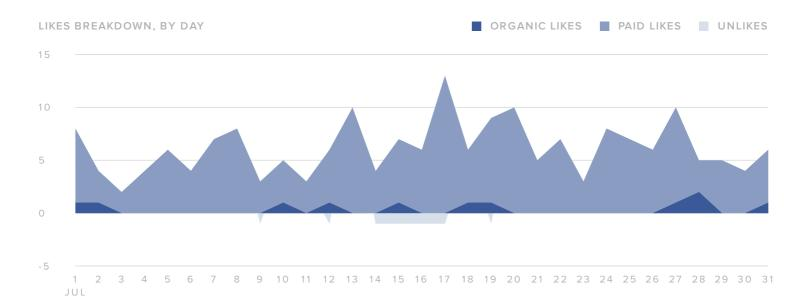
Facebook Activity Overview







Audience Growth



AUDIENCE GROWTH METRICS	TOTALS		
Total Fans	337		
Paid Likes	180		
Organic Likes	11		
Unlikes	7		
Net Likes	184		

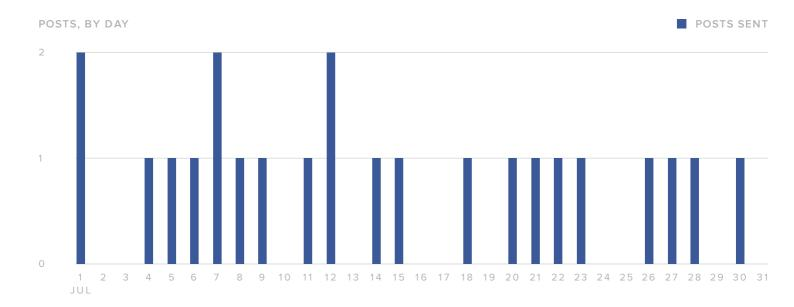
The number of net likes increased by

▲ 23.5%

since previous month



Publishing Behavior



PUBLISHING METRICS	TOTALS		
Photos	12		
Videos	1		
Posts	10		
Total Posts	23		

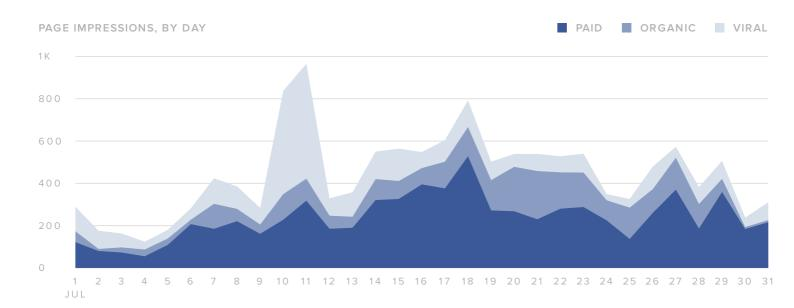
The number of posts you sent increased by

35.3%

since previous month



Page Impressions



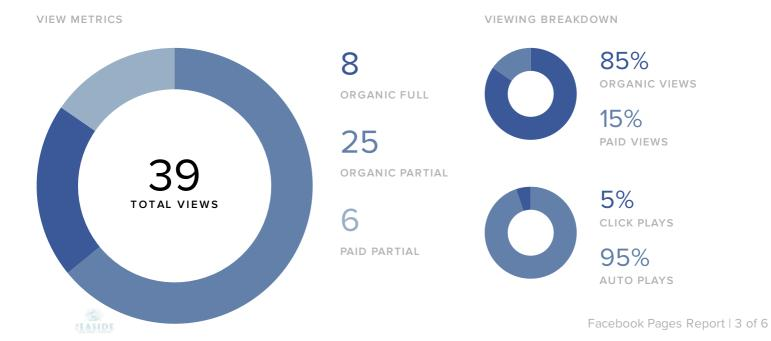
IMPRESSIONS METRICS	TOTALS
Organic Impressions	2,871
Viral Impressions	3,439
Paid Impressions	7,355
Total Impressions	13,665
Users Reached	10,618

Total Impressions increased by

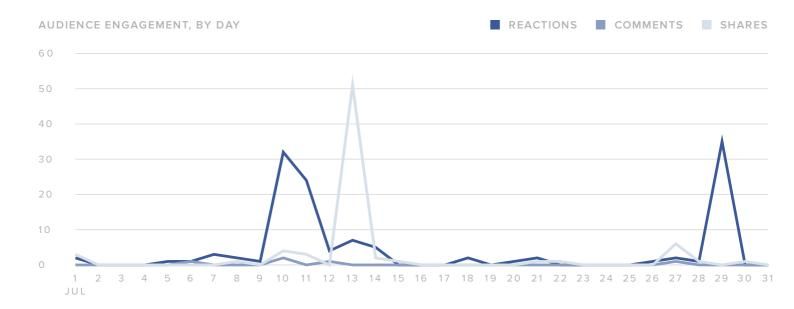
16.1%

since previous month

Video Performance



Audience Engagement



ACTION METRICS	TOTALS		
Reactions	126		
Comments	5		
Shares	75		
Total Engagements	206		

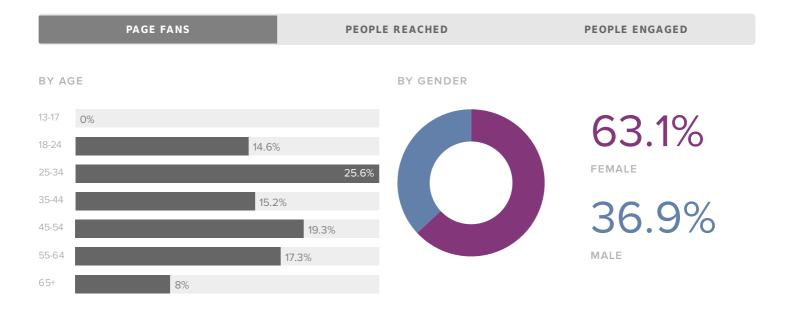
Total Engagements increased by

12.0%

since previous month



Demographics



Women between the ages of 25-34 appear to be the leading force among your fans.

TOP COUNTRIES		TOP CITIES		
United States	329	West Palm Beach, FL	70	
 Ghana	1	Fort Lauderdale, FL	43	
Indonesia	1	Lake Worth, FL	23	
▼ Vietnam	1	Boynton Beach, FL	17	
China China	1	Delray Beach, FL	15	



Facebook Stats by Page

Faceb	ook Page	Total Fans	Fan Increase	Posts Sent	Impressions	Impressions per Post	Engagements	Engagements per Post	Link Clicks
SEASIDE	Seaside Treatment Center	337	110.63%	23	13,665	594	206	9.0	8

