

# Facebook Pages Report for Pilates in the Grove

Jul 01, 2016 - Jul 31, 2016

### **Facebook Activity Overview**



16,322

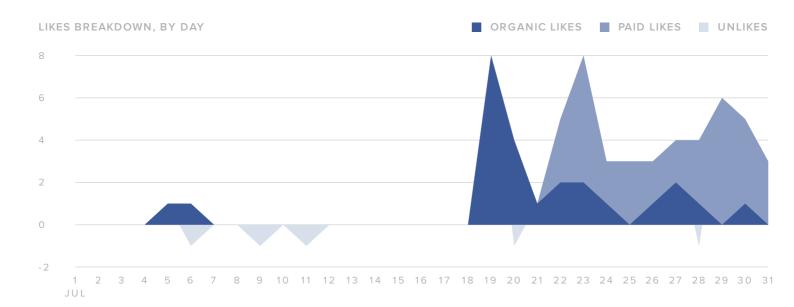


164



28 INK CLICKS

#### **Audience Growth**



AUDIENCE GROWTH METRICS	TOTALS		
Total Fans	1,111		
Paid Likes	34		
Organic Likes	25		
Unlikes	5		
Net Likes	54		

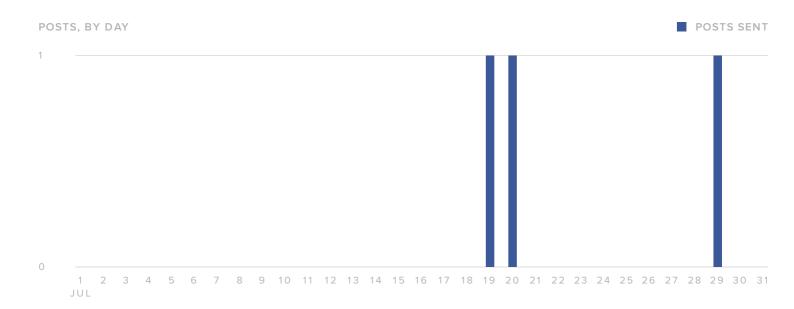
The number of net likes increased by

**285.7%** 

since previous month



### **Publishing Behavior**



PUBLISHING METRICS	TOTALS
Photos	1
Videos	1
Posts	1
Total Posts	3

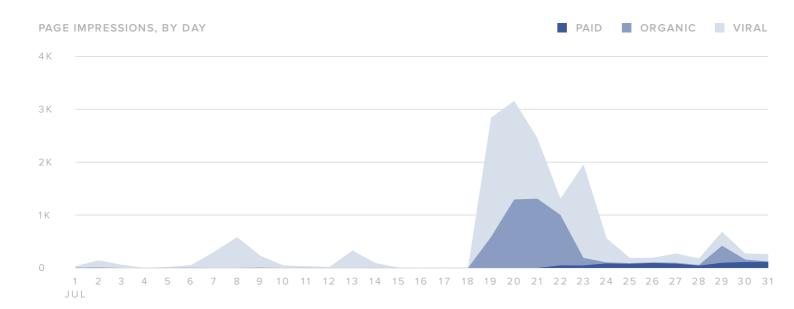
The number of posts you sent decreased by

**-62.5**%

since previous month



### **Page Impressions**



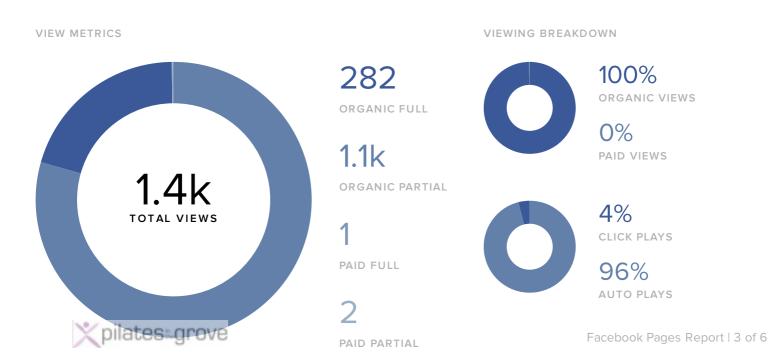
IMPRESSIONS METRICS	TOTALS
Organic Impressions	4,770
Viral Impressions	10,746
Paid Impressions	806
Total Impressions	16,322
Users Reached	8,191

Total Impressions decreased by

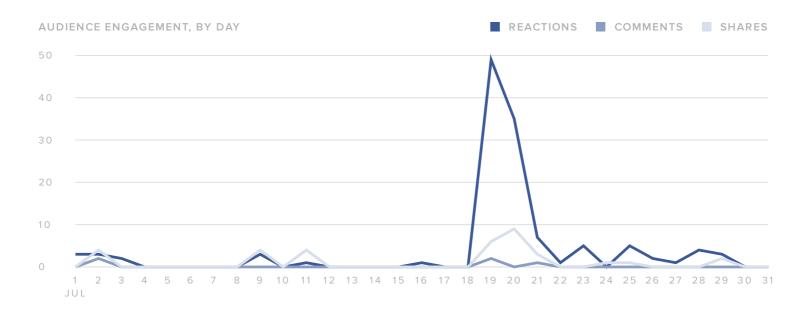
**-18.2%** 

since previous month

#### Video Performance



# **Audience Engagement**



ACTION METRICS	TOTALS
Reactions	125
Comments	5
Shares	34
Total Engagements	164

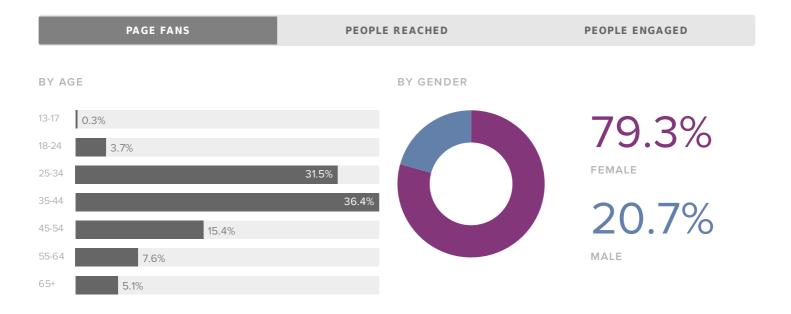
Total Engagements increased by

**49.1%** 

since previous month



## **Demographics**



Women between the ages of 35-44 appear to be the leading force among your fans.

TOP COUNTRIES	TRIES TOP CITIES		
United States	917	Miami, FL	233
United Kingdom	19	New York, NY	66
Spain	15	Coral Gables, FL	49
<b>Italy</b> Italy	14	Miami Beach, FL	35
Canada	13	Kendall, FL	20



## Facebook Stats by Page

Facebook Page	Total Fans	Fan Increase	Posts Sent	Impressions	Impressions per Post	Engagements	Engagements per Post	Link Clicks
Pilates in the Grove	1,111	5.11%	3	16,322	5,441	164	54.7	28

