

May 01, 2016 - May 31, 2016

The Instagram Profiles Report gives you insight on all social activity across your Instagram accounts using a blend of Instagram metrics and proprietary metrics of our own.

Top Instagram Posts



@javieflats 95 Engagements

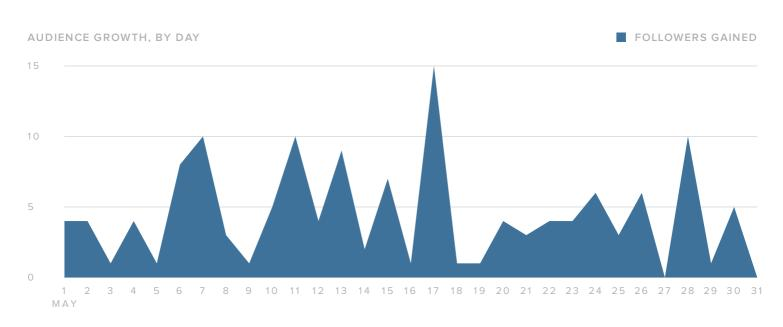


@javieflats 81 Engagements



@javieflats 80 Engagements

Audience Growth



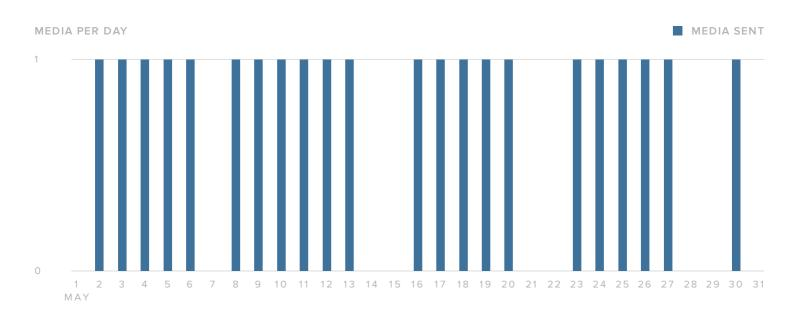
FOLLOWER METRICS	TOTALS
Total Followers	1,444
Followers Gained	132
People that you Followed	41

Your new followers decreased by

-22.4%

since previous month

Publishing Behavior



PUBLISHING METRICS	TOTALS	The number of media you sent	
Photos	19	increased by	
Videos	3		
Total Media	22	since previous month	

Outbound Hashtag Performance

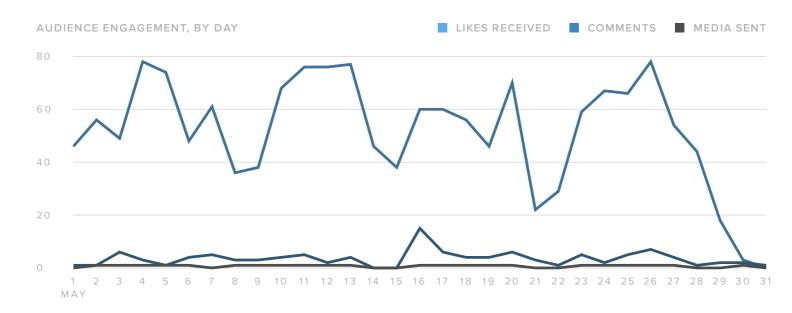
MOST USED HASHTAGS

MOST ENGAGED HASHTAGS

	18
#shoefie	17
#fashion	17
#travel	17
#thatsdarling	15
#javieflats	15
#instashoes	14
#shoes	13
#fashiongram	13
#style	10

#style	538
#shoefie	521
#shoes	502
#javieflats	495
#instashoes	490
#comfort	460
#fashion	451
#travel	427
#thatsdarling	388
#fashiongram	382

Audience Engagement




ENGAGEMENT METRICS	TOTALS	The number of engagements	
Likes Received	1,599	increased by	
Comments Received	110	▲ 2.9%	
Total Engagements	1,709	since previous month	

Engagements per Follower	1.2
Engagements per Media	77.7

The number of engagements per media increased by

▲ 2.9% since previous month

Top Influencers Engaged



Instagram Stats by Profile

Instagram Profile	Total	Follower	Followers	Media	Comments	Total	Engagements per	Engagements per
	Followers	Increase	Gained	Sent	Sent	Engagements	Media	Follower
javie javieflats	1,444	10.1%	132	22	32	1,709	77.7	1.18