

Twitter Profiles Report for @javieflats

Mar 01, 2016 - Mar 31, 2016

Twitter Activity Overview



3,113
ORGANIC IMPRESSIONS

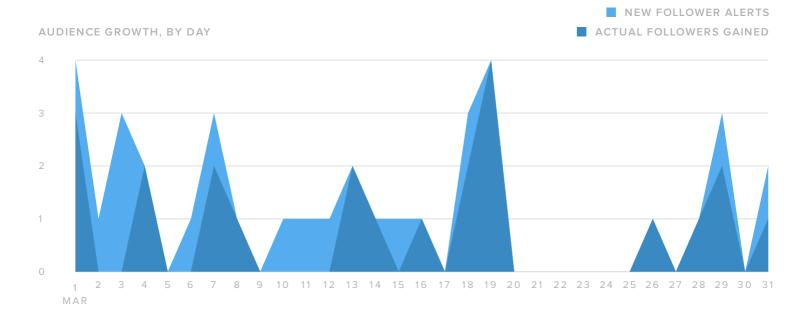


4/
TOTAL ENGAGEMENTS



4 LINK CLICKS

Audience Growth



FOLLOWER METRICS	TOTALS
Total Followers	422
New Follower alerts	33
Actual Followers gained	-4
People that you followed	10

Your new followers decreased by

-300.0%

since previous month



Posts & Conversations



SENT/RECEIVED METRICS	TOTALS
Tweets sent	20
Direct Messages sent	1
Total Sent	21
Mentions received	5
Direct Messages received	_
Total Received	5

The number of messages you sent decreased by

-34.4%

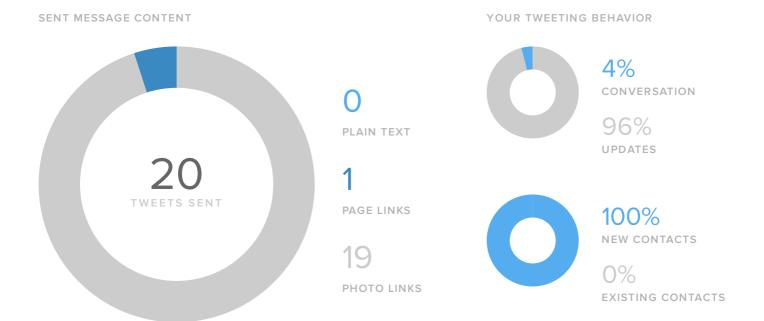
since previous month

The number of messages you received decreased by

-64.3%

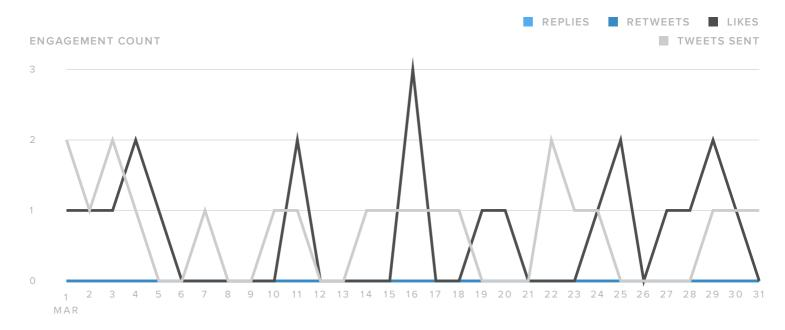
since previous month

Your Content & Engagement Habits





Audience Engagement



ENGAGEMENT METRICS	TOTALS
Replies	_
Retweets	-
Retweets with Comments	_
Likes	19
Engagements per Follower	0.1
Impressions per Follower	7.4
Engagements per Tweet	2.4
Impressions per Tweet	155.7
Engagements per Impression	1.5%

The number of engagements increased by

▲ 17.5%

since previous month

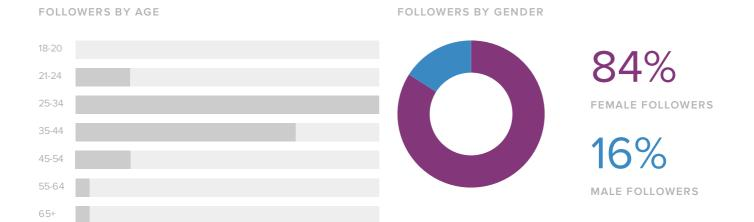
The number of impressions per Tweet increased by

► 53.4%

since previous month



Audience Demographics



Women between ages of 25-34 appear to be the leading force among your recent followers.



Twitter Stats by Profile

Twitter Profile	Total Followers	Follower Increase	Impressions	Impressions per Follower	Engagements	Engagements per Follower	Retweets	Clicks
@javieflats	422	-1%	3,113	7.38	47	0.11	_	4

