

Twitter Profiles Report for @craft_art

Feb 01, 2016 - Feb 29, 2016

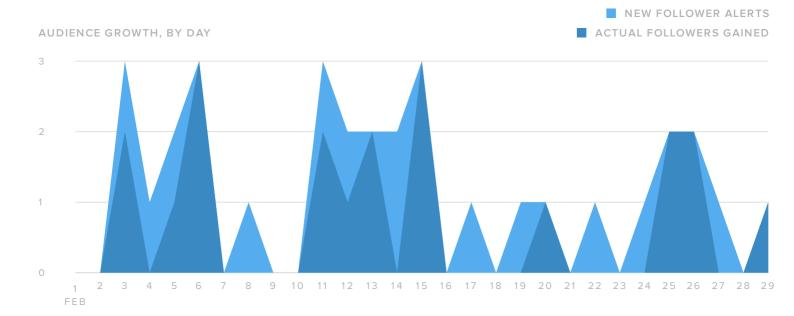
Twitter Activity Overview







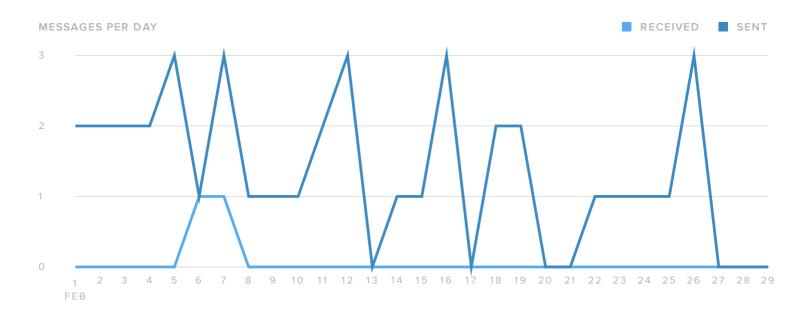
Audience Growth



FOLLOWER METRICS	TOTALS	Your new followers increased by
Total Followers	461	
New Follower alerts	29	since previous month
Actual Followers gained	6	
People that you followed	596	



Posts & Conversations



SENT/RECEIVED METRICS	TOTALS
Tweets sent	39
Direct Messages sent	_
Total Sent	39
Mentions received	2
Direct Messages received	_
Total Received	2

The number of messages you sent increased by

39.3%

since previous month

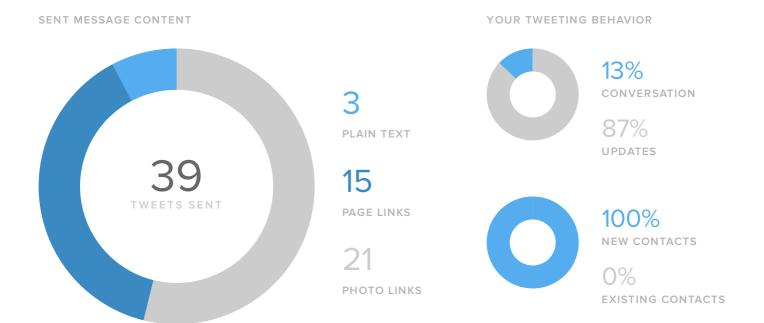
The number of messages you received decreased by

→ 60.0%

since previous month

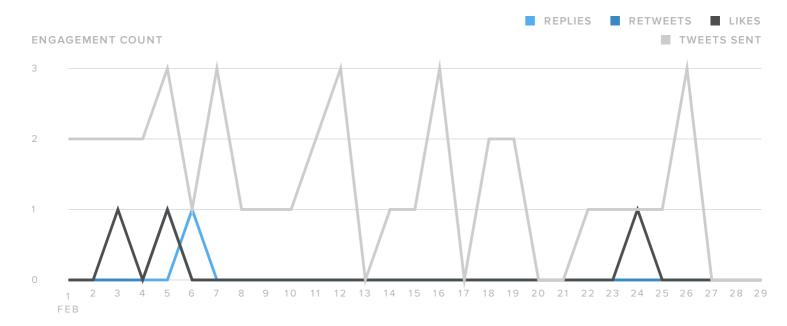


Your Content & Engagement Habits





Audience Engagement



ENGAGEMENT METRICS	TOTALS
Replies	1
Retweets	1
Retweets with Comments	2
Likes	3
Engagements per Follower	0.1
Impressions per Follower	6.4
Engagements per Tweet	0.8
Impressions per Tweet	75.9
Engagements per Impression	1.1%

The number of engagements increased by

3,100.0%

since previous month

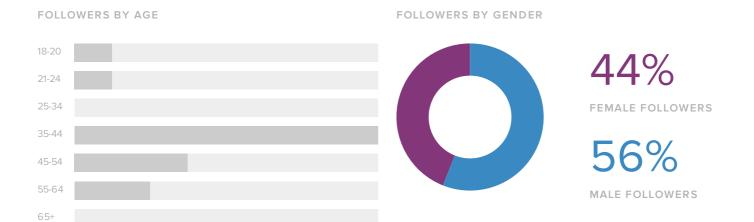
The number of impressions per Tweet increased by

171.6%

since previous month



Audience Demographics



Men between ages of 35-44 appear to be the leading force among your recent followers.



Twitter Stats by Profile

Twitter Profile	Total Followers	Follower Increase	Impressions	Impressions per Follower	Engagements	Engagements per Follower	Retweets	Clicks
@craft_art	461	1.3%	2,962	6.43	32	0.07	1	2

