

Instagram Profiles Report

for javieflats

Feb 01, 2016 - Feb 29, 2016

The Instagram Profiles Report gives you insight on all social activity across your Instagram accounts using a blend of Instagram metrics and proprietary metrics of our own.

Top Instagram Posts



@javieflats 71 Engagements



@javieflats 68 Engagements

Audience Growth



@javieflats 68 Engagements

FOLLOWERS GAINED AUDIENCE GROWTH, BY DAY 6 5 4 3 2 5 6 9 10 11 12 13 14 15 16 17 18 19 20 21 22 23 24 25 26 27 28 29 3 4 7 8 2 FEB

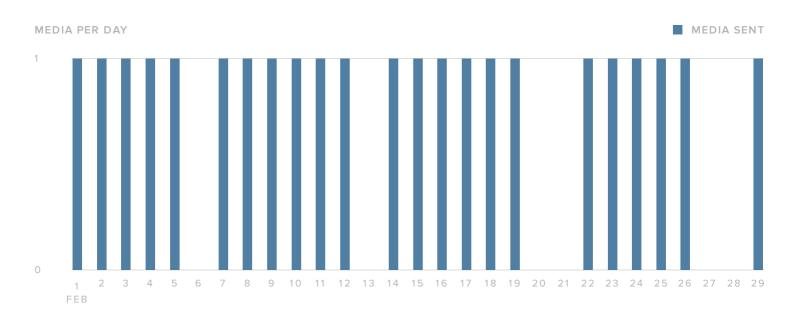
FOLLOWER METRICS	TOTALS
Total Followers	1,062
Followers Gained	79
People that you Followed	1

Your new followers decreased by



since previous month

Publishing Behavior



PUBLISHING METRICS	TOTALS
Photos	22
Videos	1
Total Media	23

The number of media you sent increased by

4.5%

since previous month

Outbound Hashtag Performance

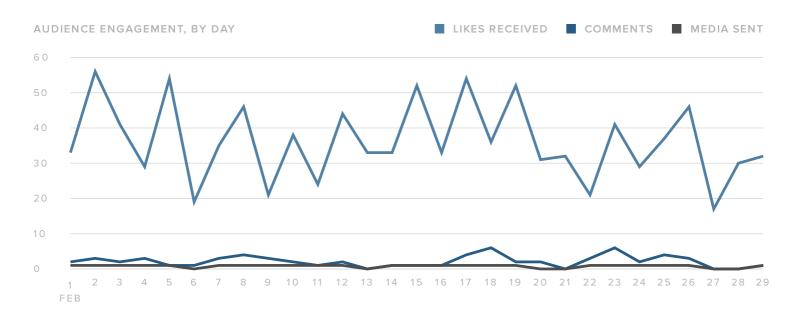
MOST USED HASHTAGS

MOST ENGAGED HASHTAGS

#javieflats	19
#fashion	17
#shoes	15
#comfort	12
#style	11
#shoefie	10
#thatsdarling	8
#fromwhereistand	5
#fashiongram	5
#lace	4

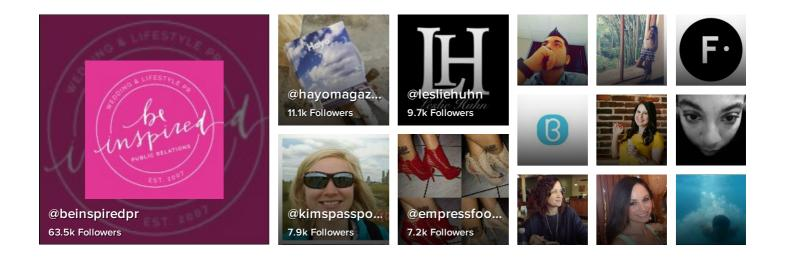
#fashion	358
#javieflats	284
#style	242
#comfort	220
#shoes	220
#shoefie	196
#thatsdarling	153
#sotd	117
#red	85
#ootd	73

Audience Engagement



ENGAGEMENT METRICS	TOTALS	The number of engagements decreased by
Likes Received	1,049	-8.8%
Comments Received	63	since previous month
Total Engagements	1,112	
Engagements per Follower	1.0	The number of engagements per media decreased by
Engagements per Media	48.3	-12.7%
		since previous month

Top Influencers Engaged



Instagram Stats by Profile

Instagram Profile	Total	Follower	Followers	Media	Comments	Total	Engagements per	Engagements per
	Followers	Increase	Gained	Sent	Sent	Engagements	Media	Follower
javieflats	1,062	8.0%	79	23	28	1,112	48.3	1.05